Science Issues

- What is the bench material?
- What underlies the bench material and at what depth.
 - Ancient cratered terrain clearly underlies the bench at some depth, but
 - Do northern plains materials immediately underlie part of the bench material at a depth of a few hundred meters or less?

What is the bench material? (1)

- Interbedded volcanic flows and pyroclastics
 Pro
 - Parts of bench look like ridged plains
 - Pancake like structures
 - Con
 - No visible flows
 - No major volcanic sources
 - Etched northern boundary incompatible with volcanic flows

What is the bench material? (2)

- Sediments deposited in a northern ocean
 Pro
 - Lies between the Arabia shoreline and other shorelines mapped by Parker and co-workers.
 - Bench materials are layered, appear to lap onto adjacent uplands and bound to north by outward facing escarpment as expected if marine sediments derived from adjacent highlands
 - Con
 - Evidence for shorelines ambiguous


What is the bench material?(3)

- Alluvium/colluvium derived from the adjacent highlands
 - Pro
 - Situated close to steep highland front
 - Con
 - No evidence of fluvial activity
 - Very low slopes on the bench difficult to transport material across the bench by mass wasting processes (eg solifluction)


What is the bench material? (4)

- Wind deposit analogous to the Medusae Fossae Fm.
 - Pro
 - Little to support this explanation other than lack of any other satisfactory explanation
 - Con.
 - Little evidence of wind action other than the etched northern margin
 - Lacks the abundant yardangs of the MFF

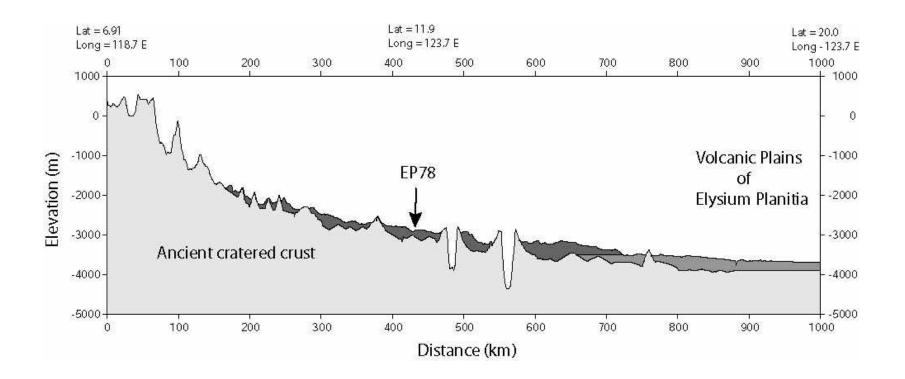
Elysium – MOLA synoptic view



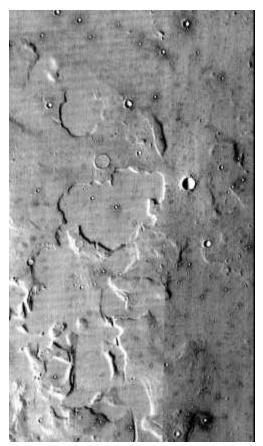
Elysium – MDIM/THEMIS



Elysium cross-section



Elysium bench – etched north margin



MOC – etched margin



MOCs in the ellipse

